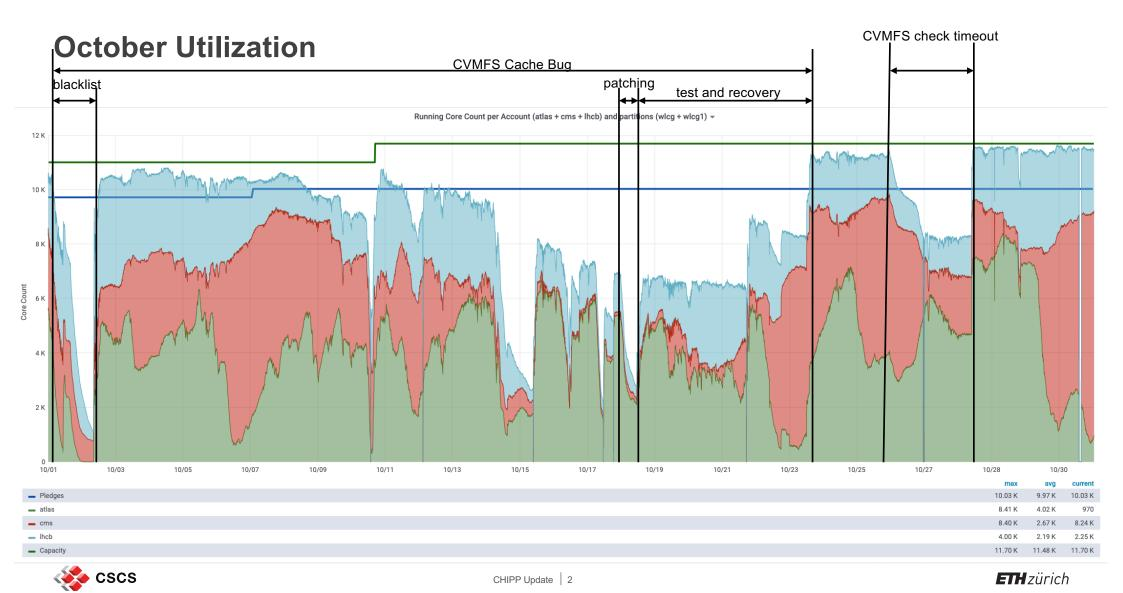


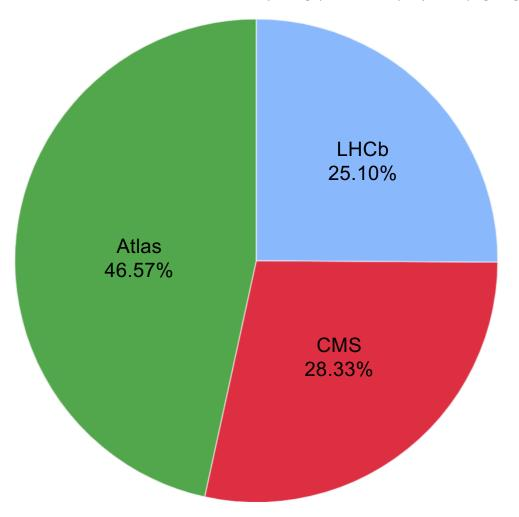
# October CHIPP @ CSCS Review

Nicholas P. Cardo, CSCS November 7, 2019



### **October Utilization**

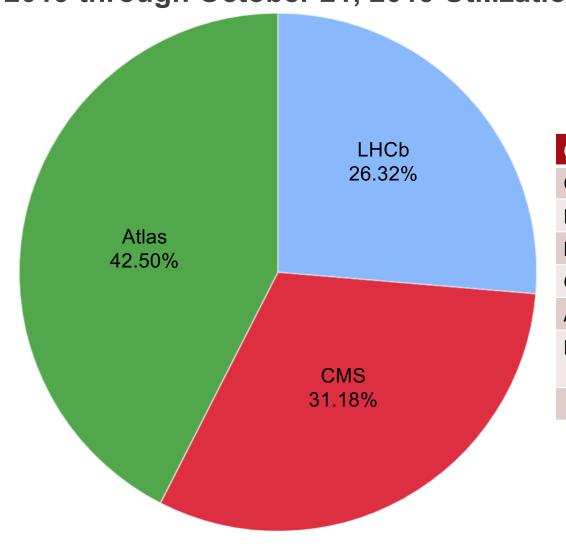
Cummulative CPU utilization percentage (atlas + cms + lhcb) and partitions (wlcg + wlcg1) -



Category	Core Hours (million)
Capacity	8.54
Pledge	7.69
LHCb	1.63
CMS	1.84
Atlas	3.02
Delivered	6.49 75.98% capacity 84.42% pledge



# April 1, 2019 through October 21, 2019 Utilization

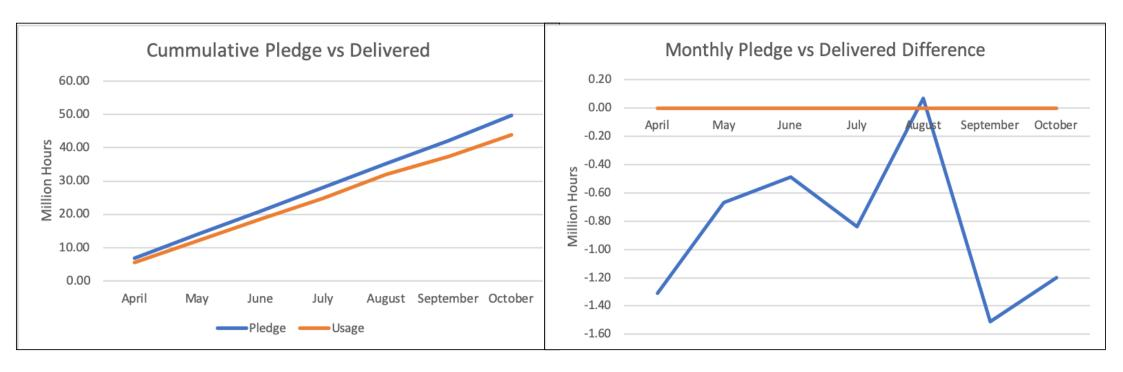


Category	Core Hours (million)		
Capacity	55.38		
Pledge	49.84		
LHCb	11.55		
CMS	13.68		
Atlas	18.66		
Delivered	43.89	72.96% capacity 88.06% pledge	





## **Progress on Pledge Delivery**





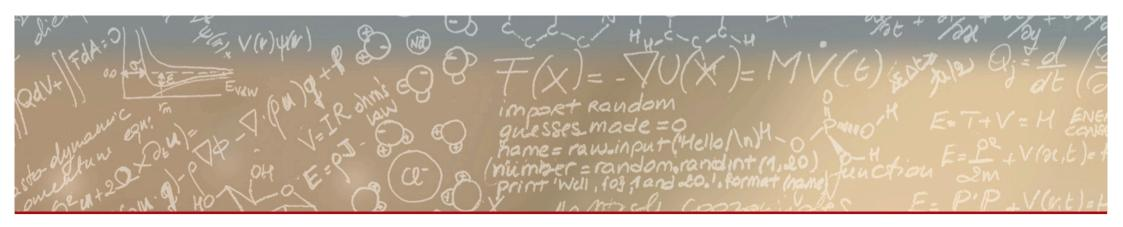
#### **Additional Activities**

- ARC Upgrade:
  - CMS Jobs Running fine?
  - Infosys issues
  - Sarus (former Shifter-NG): Working to enable a new RTE to enable it only for LHCb
    - Need some LHCb jobs for testing
- CVMFS: upgraded and patched









Thank you for your attention.